



GRAB-AND-GO WATER ACTIVITIES

for Orange County K-12 students



WHATS INCLUDED

- ✓ Activity Background
- ✓ Learning Objectives
- ✓ Activity Procedure
- ✓ List of Materials
- ✓ Advanced Resources Section*
- ✓ Engineering Design Process Worksheet
- ✓ Natural and Human Social Systems Venn Diagram
- ✓ Key Terms and Definitions
- ✓ Video Link and Sample Q & A
- ✓ Organisms Game Card Pack
- ✓ Advanced Game Card Pack

*Younger students can explore the basic ecosystem structure, while older students use the advanced resources to further investigate the web of life.

Explore the Web of Life

Students engage in the steps of the engineering design process as they investigate and develop solutions to a real-world problem. Working alone, or together in small groups, students examine natural and human social systems in the Sacramento-San Joaquin Bay Delta, and discover why healthy systems in the northern part of California are so important to Orange County water supply.

California's water supply resources, combined with the landscape and climate of a region, cultivate rich habitats with diverse ecosystems of plants, animals, and more. The health of these ecosystems can impact the quality and reliability of the state's water supply, infrastructure, human societies, and economy. Through construction of a model web of life, students will explore, compare, and contrast a human social system with a natural one, and will develop an awareness of how they are a part of, and not separate from, the environment around them.



Activity Background

In this activity, students investigate the importance of healthy ecosystems. An ecosystem is made up of different types of living things and their environment which includes water, sunlight, air, soil, and more. The organisms in an ecosystem interact with each other, and each organism has a role in the ecosystem. Human activities can alter natural systems which may be beneficial, neutral, or detrimental in their effect.


Through active participation, students are introduced to the Sacramento-San Joaquin Delta (Delta), a critical hub for California's water supply from the north. Water from lakes and rivers in Northern California move through the Delta to the San Francisco Bay Area, through the Central Valley, and down to Southern California via the State Water Project (SWP). This system provides water to nearly 30 million Californians and 750,000 acres of farmland. Nearly all Californians rely on resources from the Delta, whether they know it or not, and the SWP is a critical piece of infrastructure for the state.

Learn more:

https://www.mwdoc.com/statewaterproject

The Delta also provides crucial habitat for both land and water species. Seawater from the San Francisco Bay mixes with fresh water from the Sacramento and San Joaquin Rivers - along with others - to create the largest estuary on the West Coast. The threat of rising sea levels, earthquake damage, floods, aging levees, invasive species, and more, impact the long-term sustainability of the Delta.

To learn more, have students watch this video from the Metropolitan Water District of Southern California. Sample Q & A provided on page 7: https://youtu.be/bv0pbTpU800





Learning Objectives

Through this activity, students should be able to:

- Observe that all living things have needs that must be met for survival
- Identify that humans are living things, and therefore depend on natural systems for both their survival and the survival of societies
- Discover that human activities can influence natural systems
- Explain potential consequences to an ecosystem when a component is changed or eliminated
- Recognize that nearly half of all Orange County water supply needs are met with imported water, and the water supply delivery from Northern California is complex and challenged



Introduce the Web of Life

Nearly **half** of Orange County's water supply is imported either from Northern California or the Colorado River. The challenge is for students to develop solutions to ecosystem problems in the Delta that will protect, preserve, or effectively alter the web of life, ensuring clean, healthy drinking water for Southern California residents and businesses who rely on it. Be sure to guide students to connect, reflect, and communicate their solutions.

PROCEDURE:

- Print and cut out attached Game Cards.
- Place students in a circle and give them each a Game Card and the attached engineering design worksheet. NOTE: If working alone, identify points in the room to tape Game Cards to.
- Cut yarn or string into pieces long enough so connections between Game Cards can easily be made.
- Start with the SUN. Ask "Which organisms rely on the sun for food? These are PRODUCERS." Tape one end of a piece of string to the sun, and connect the opposite end to an organism that relies on the sun for food. Continue making these connections using multiple pieces of string.
- One-by-one, ask the question for other Game Cards, "Which organisms rely directly on PLANTS (PRIMARY CONSUMERS), INSECTS and ANIMALS (SECONDARY CONSUMERS), or FUNGI (DECOMPOSERS) for food, shelter, or protection?" Use tape and pieces of string to make connections.
- Using tape and pieces of string, start a NEW connection with WATER. Ask students, "What organisms need WATER for survival?" Continue the process above.
- Draw students attention to the complex web that has been created and begin asking one-by-one, "What would happen if the X (organism) in the ecosystem disappeared?" If impacted, have the students drop, cut, or remove the string of the organism that makes any connection to others.
- Begin guiding students to offer potential solutions to breakdowns in the web.



LIST OF MATERIALS

- ✓ Engineering design worksheet
- ✓ Organisms Game Card Pack
- ✓ *Advanced Game Card Pack
- ✓ Yarn or String
- ✓ Tape and Scissors

*Note: You can continue this activity by adding other connections in the web of life to COMMUNITY, INFRASTRUCTURE, ECONOMY, and POLICY Game Cards. Ask the guiding question, "How are these activities impacted by changes in the web?"

ADVANCED RESOURCES

- ✓ www.MWDOC.com/your-water/
- www.MWDOC.com/deltaconveyance
- www.watereducation.org/aquapedia /sacramento-san-joaquin-delta

NAME:	
DATE: _	

ASK

What is an ecosystem? Why are healthy ecosystems in the Delta important? Identify an example of an ecosystem in your community. How is it similar to a Delta ecosystem?

RESEARCH

Use books, technology, or human resources to research life cycles and systems in the Delta, and identify examples of breakdowns in the web of life there.

IMAGINE

Who are the Producers, Primary and Secondary Consumers, and Decomposers in the Delta? What can be done to protect, preserve, or effectively alter organisms or cycles in the ecosystem?

PLAN AND CREATE

Identify three (3) ecosystem problems in the Delta, and develop solutions to those problems.

TEST

Discuss solutions with family members or classmates. Were your solutions met with questions or overwhelming approval? How else might you be able to test your theories?

IMPROVE

What solutions might work better? How can you improve your original ideas? Present and discuss improvements.



The Web of Life

Natural Systems and Human Social Systems

NAME:		
-		
DATE:		

System: When different parts or components connect to form a whole. Example: Pedals, handle bars, and wheels are different parts or components that connect to form a bicycle.

Natural Systems: Systems that occur in nature without any human influence like weather, rivers, or trees.

Human Social Systems (man-made): Systems that are created by humans like water delivery, schools, and parks.

STEP 1

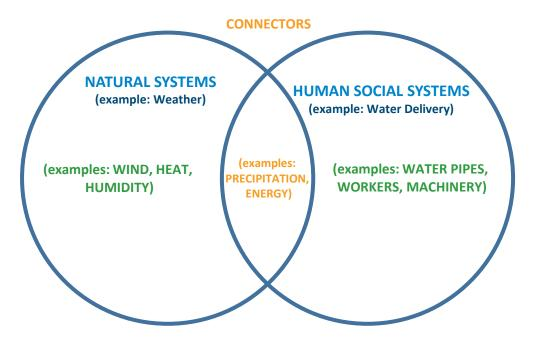
Spend some time observing and learning about the systems and cycles that exist in your own community. On a separate sheet of paper, write down examples of natural systems and human social systems in your community. Pick one example of each to use in the diagram below. We know that water is essential to all life, as well as to the health and prosperity of societies, so water will be one of your connectors.

STEP 2

A community is a human social system made up of many other systems. Using the examples of natural and human social systems identified in Step 1, examine how these systems in your neighborhood depend on water. What would happen if any of these systems no longer existed? From your conclusions, decide if you want to change your examples in the diagram below.

STEP 3

Using the diagram below, uncover connections that can be made between the natural and human social systems you've decided to explore in Step 1. Where do these two systems connect? What would happen if the any of the connections between the two were altered or no longer existed?



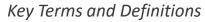
STEP 4

Specify problems that were uncovered when connections between systems above were lost or altered. Propose solutions to those problems, and engage others in your findings. What actions could you take individually or in groups to make changes needed to protect those systems?

Consider how human activities cause changes to water or water sources near your home or school, as well as globally. Are there ways that you can help protect and save water in your community, as well as on a larger



The Web of Life





- O1 Connection: A relationship, link, or association.
- Consumer: An organism that feeds on other plants (PRIMARY) or animals (SECONDARY) for energy.
- Decomposer: An organism that breaks down the cells of dead plants and animals into simpler materials, returning nutrients to the soil.
- Ecosystem: A combination of living things in a community and the non-living things in the physical environment surrounding them.
- Engineering Design Process: A series of steps used to solve a problem. In this activity, the steps are Ask, Research, Imagine, Plan, Create, Test, Improve, and Share.
- **Estuary:** A partially enclosed body of brackish water with one or more rivers or streams flowing into it, and with a free connection to the open sea.
- O7 Habitat: The natural home or environment of an animal, plant, or other organism.
- Organism: An individual plant, animal, or single-celled life form.
- Producer: An organism, either green plant or bacterium, which takes energy from the sun to produce its own food.
- Reliability: Someone or something to be trusted or relied upon. You can trust that Orange County's water is clean and safe, and there is plenty of it.
- Water Quality: The measurement of how clean and healthy your water is to drink and use.



Sample Q &A Video: The Heart of California's Water Supply



https://youtu.be/bv0pbTpU800

Q: In what ways is the Delta important to California? A: The Delta is integral to California's water supply, economy, and quality of life. Q: What waters come together to form the Delta? A: The Sacramento River and San-Joaquin River meet to form the Delta. These waters mix with salt water from the San Francisco Bay and the Pacific Ocean to create the largest estuary on the West Coast. Q: The Delta has roughly _____ miles of levees, ____ miles of sloughs and channels, and islands. A: 1,100 miles of levees, 700 miles of sloughs and channels, 57 islands **BONUS:** Describe what a levee, slough, channel, and island are. Why are they important to the Delta? Q: Approximately how many people are served by the Delta watershed, and in what geographical regions of the state do they live in? A: 30 million people in the Bay Area, Central Valley, Central Coast, and Southern California are served by water in the Delta watershed. **BONUS:** List three (3) things you know about each of these regions and what resources they provide to the state.

Q: Approximately how much of Southern California's water supply comes from the Delta?

A: One-third

BONUS: What percent of your city's water supply is imported? https://www.mwdoc.com/orange-county-water-supply-sources/

Q: Approximately how many acres of California farmland are irrigated with water from the Delta, and what percentage of fruits and vegetables grown here feed the United States?

A: Six (6) million acres of farmland are irrigated here, producing nearly half of the fruits and vegetables in the United States.

BONUS: List some of the crops.

Q: What percent of U.S. salmon fisheries are supported by the Delta?

A: 80 percent



Sample Q &A Video: Continued...



https://youtu.be/bv0pbTpU800

Q: What are some of the challenges the Delta faces?

A: How to balance the needs of local Delta communities, the state's economy, a reliable water supply for two-thirds of Californians, and a healthy ecosystem.

Q: What are some of the recommended solutions to Delta challenges?

A: Diversifying the state's water portfolio, and updating Delta water infrastructure while balancing the interests of local Delta communities.

Q: Why were levees in the Delta built originally? What are they used for today?

A: Levees were first built to protect agriculture. Today, levees also protect highways, towns, infrastructure, and water supply reliability.

BONUS: Describe a levee, slough, channel, and island. Why are they important to the Delta?

Q: What percentage of wetlands and riparian forest has been removed from the Delta? How has this altered the area?

A: 98% of wetlands and riparian forest has been removed. This action has taken its toll on the ecosystem, devastating the robust habitat and food web that native species evolved in, resulting in the decline of many fish species here.

Q: What are the three (3) key risks to the Delta? Describe them.

A: Subsidence – dropping land surface, sea level rise – increasing levels of sea and ocean water due to factors like global warming, land subsidence, and withdrawal of groundwater, and seismic – earthquakes.

BONUS 1: How does peat soil play a role, and how much dirt is lost daily to subsidence?

BONUS 2: Name the potential sea level rise impacts to the Delta?

BONUS 3: Name the potential seismic impacts to the Delta?

Q: What type of restorative projects are being done in the Delta today? What are their benefits?

A: Innovative and science-based projects are underway to restore some historic Delta habitat and ecosystem processes. Benefits include reversing the decline of the ecosystem and providing a more robust food web to boost endangered fish populations.



Sample Q &A Video: Continued again...



https://youtu.be/bv0pbTpU800

Q: What role do tides play in the Delta ecosystem?

A: Tides move in and out, bringing food to life that exists here.

Q: Who is funding the projects that aid the discovery of new ways to update aging infrastructure in the Delta?

A: Public water agencies, the state, and conservation organizations.

Q: How much has California's population grown since 1960?

A: California's population has more than doubled since 1960.

Q: What is the State Water Project, and who approved it?

A: The California State Water Project is the nation's largest state-built water and power development and conveyance system, and was approved by voters in 1933.

Q: How many long-term water supply contractors receive water from the Delta, and who do they distribute the water to?

A: 29 long-term water supply contractors distribute water from the State Water Project to farms, homes, and industry for daily use.

Q: Who is the largest water supply contractor on the State Water Project, and how much water do they supply to Southern California?

A: The Metropolitan Water District of Southern California (Metropolitan) supplies about 30% of the water used in Southern California.

BONUS: How does Orange County receive water from Metropolitan? https://www.mwdoc.com/about-us/about-mwdoc/what-we-do/

Q: What are the benefits of modernizing the Delta conveyance system?

A: Ensure reliable water deliveries, restore ecosystem functions for native fish species, guard against climate change impacts, improve export water quality, and protect billions of dollars of investments.